



WELCOME...

...TO OUR SOUTHERN DESIGN BROCHURE

Our mission is to provide good quality affordable homes for clients in the lower South Island.

Southernwide Building has been operating under the directorship of John Taylor since 2008. We are locally owned and operated and are passionate about the Southern Region and providing excellent service.

We have a fantastic team who will manage your building process from concept to completion.

Southernwide Building can tailor any plan to suit your needs and lifestyle. Be it a new home design and build, a renovation or a shed you will receive the same quality service throughout.

Following is a sample range of plans that we can offer from residential builds, small farm worker's accommodation or holiday homes to larger lifestyle builds.

Our in-house design team can assist with any variations to these plans or send us the details of your property and we can send you back a selection of designs that will suit.

Call us today or visit our friendly team to start making your dreams become reality.



13 Main Street, PO Box 234 Gore 9710, New Zealand 03 203 9098 / 0800 0800 67





Contents

Borland	70m²	2 Bed, 1 Bath, 1 Living	4
Oreti	98m²	2 Bed, 1 Bath, 1 Living	4
Milford	113m²	3 Bed, 1 Bath, 1 Living	5
Dacre	126m²	3 Bed, 1 Bath, 1 Living	5
Clyde	126m²	3 Bed, 1 Bath, 1 Living	6
McNab	133m²	3 Bed, 2 Bath, 1 Living, 1 Car	7
Hokonui	164m²	3 Bed, 1 Bath, 1 Living, 2 Car	8
Oyster Bay	164m²	3 Bed, 2 Bath, 1 Living	9
Wakatipu	184m²	3 Bed, 2 Bath, 1 Living, 2 Car	12
Dunstan	184m²	3 Bed, 2 Bath, 1 Living, 2 Car	13
Manapouri	190m²	3 Bed, 2 Bath, 1 Living, 2 Car	15
Hawea :	204m²	4 Bed, 2 Bath, 1 Living, 2 Car	16
Kingston	215m²	4 Bed, 2 Bath, 2 Living, 2 Car	17
Waimea	221m²	3 Bed, 2 Bath, 2 Living, 2 Car	21
Clifden	233m²	4 Bed, 2 Bath, 2 Living, 2 Car	22
Fortrose	247m²	4 Bed, 2 Bath, 2 Living, 2 Car	23
Clydevale	252m²	4 Bed, 2 Bath, 2 Living, 2 Car	24
Bannockburn	262m²	4 Bed, 2 Bath, 2 Living, 2 Car	25
Tarras	273m²	4 Bed, 2 Bath, 2 Living, 2 Car	27
Chatto Creek	281m²	4 Bed, 3 Bath, 3 Living, 2 Car	28
Pisa	305m²	4 Bed, 2 Bath, 2 Living, 3 Car	29
Lowburn	347m²	5 Bed, 3 Bath, 3 Living, 2 Car	31
Redcliff	357m²	4 Bed, 3 Bath, 3 Living, 3 Car	32
Dublin Bay	431m²	5 Bed, 3 Bath, 2 Living, 2 Car	33
Barn Style	169m²	4 Bed, 3 Bath, 1 Living	35



Width.....7.9m Length......8.8m Floor Area.....70m²













BORLAND



Width.....5.38m Length.....18.6m Floor Area.....98m²





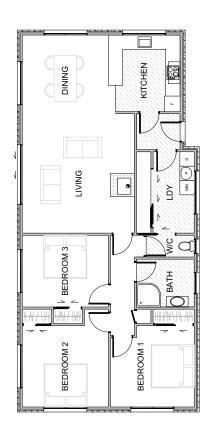








RETI





Width......6.6m Length..... .15.7m Floor Area.....113m²

MILFORD













DACRE



Width 8.1m Length15.6m Floor Area126m²























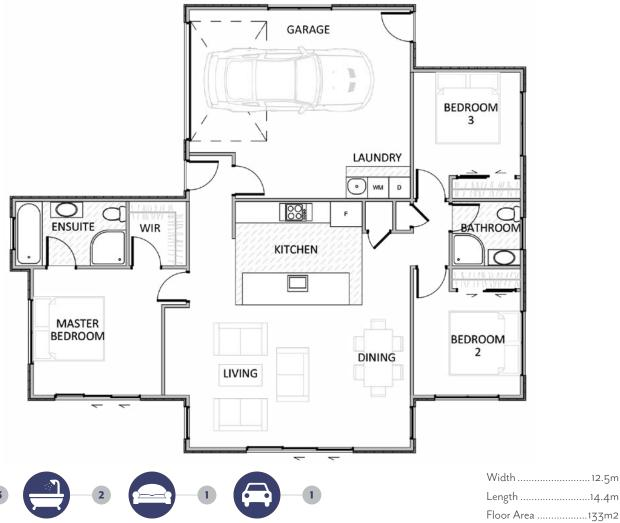
1		

Width 9.71m

Length 16.94m

Floor Area 126m2











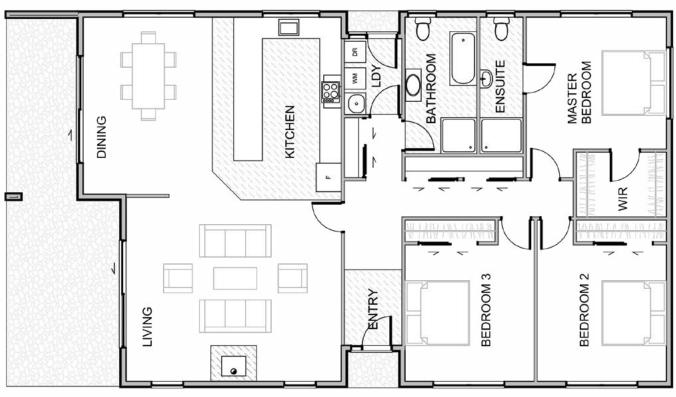






















Create the look

Styling that's all about you



CARPET • VINYL • TIMBER • LAMINATE • RUGS
WALLPAPER • CURTAINS • BLINDS • SOFT FURNISHINGS







We can help you style your dream home

Building your dream house from scratch can be a daunting process, so let us help you bring your vision to life. From picking the right flooring that best suits your needs, to pairing it with complimenting paint colours, wallpaper, curtains, blinds, rugs and soft furnishings.

Our interior specialists will offer expert advice and design options to reflect your style and budget.

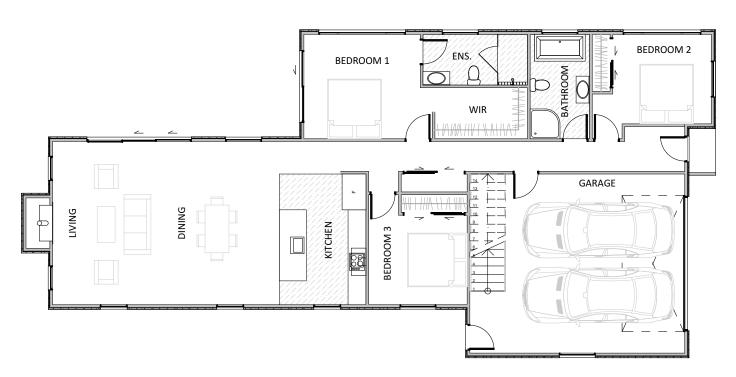
Come visit us in store to meet our team, or book a free in-home consultation and quote.



92 pages of inspiration

Order your free copy of our lookbook **www.flooringxtra.co.nz**

















Width 10.8m Length23.1m Floor Area 184m2















Width15.1m
Length19.6m
Floor Area 184m2

DECORATIVE CONCRETE

Enhance your living with Allied Concrete's exclusive range of high quality decorative concrete textures and options.



RE/\DYColour

Bring concrete to life with our range of 16 exclusive contemporary colours that will compliment your surrounding environment



RE/\DYExposed

Combine the strength, durability and affordability of concrete with New Zealand's spectacular river beds.



RE/\DYGlow

Create a unique design element to your space with the world's most powerful glow stones. Perfect for the pool surround, patio, path or driveway as a passive lighting source.



RE/\DYPolished

Create a high quality contemporary look to your home with our range of polished finishing options. Combine READY Colour, Exposed or Glow to create a truly unique design.

f in © • 0800 4 ALLIED www.alliedconcrete.co.nz

Allied Concrete
make hard easy

MANAPOURI

















Width14.5m
Length 18.7m
Floor Area190m2













































WHAT OUR CLIENTS HAVE TO SAY

Building with Southernwide, Gore in 2018 was a dream. They handled everything in a very professional manner where nothing was a problem, consulting with us every step of the way. High spec fittings and carpets were included in their pricing and consequently we came under budget.

Their builders were very helpful and they kept the site tidy throughout the build.

We would highly recommend them to build with and would use the team again.

Congratulations and well done Southernwide Building for providing us with a beautiful home. *COLIN AND GAIL*



We built with Southernwide Building at Hanley's Farm Queenstown in 2019. John and the team came up with a great set of plans that suited our site and built us a gorgeous home. We really enjoyed working with John, his attention to detail and straight up approach meant a trouble-free build at the right price. We wouldn't hesitate to build with them again.

JAMIE AND MAREE
































AITKEN JOINERY


2003 LTD

Clear Glass




Clear float glass is transparent and offers high visible light transmittance. Because of this, most UV light and solar heat passes through it. This means it's economical, but has a high heat loss in winter.

Clear glass and argon Gas




This IGU has argon gas in the internal space which enhances the insulation performance.

Tinted grey and clear glass



Tinted glass significantly reduces solar heat and UV transmission and also reduces light entry. It is suitable for those windows with a major exposure to summer sun.

Tinted grey and clear glass



This unit combines the insulating benefits of both Low E glass and an argon gas internal space.


Clear Glass double-glazed



This is a common insulated glass unit (IGU) and contains a thermally effective air gap between the panes.

Clear glass which is double-glazed is also acoustically effective and greatly reduces condensation.

Clear glass and low E glass



Low E (or low emissivity) glass greatly enhances the insulation performance of the window or door unit.

Tinted grey and low E glass



A handy combination of solar heat reducing and winter-time insulating properties - a good option for overhead glazing. A reflective outer pane would provide even more solar protection.

Glass Ontions

18 Gorton Street, Gore | phone 03 2086750

email sales@aitkenjoinery.co.nz | web www.aitkenjoinery.co.nz











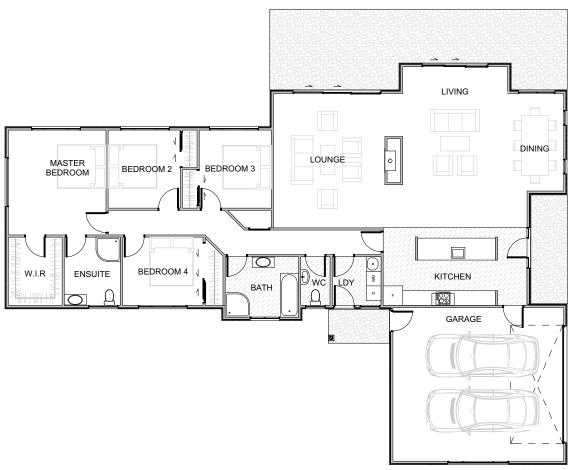


















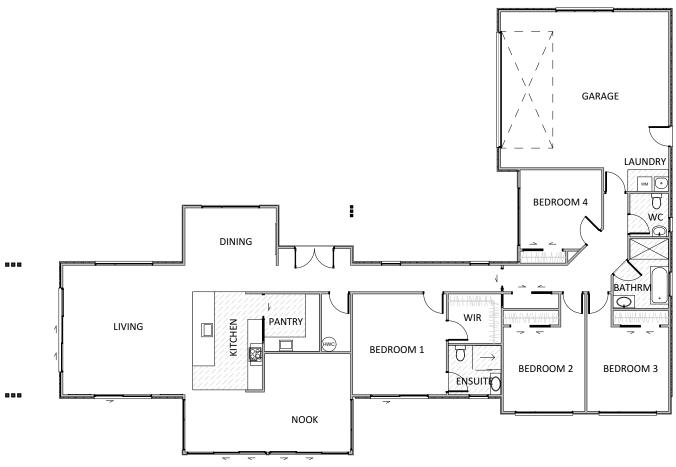






Width	16.2m
Length	22.9m
Floor Area	.233m2























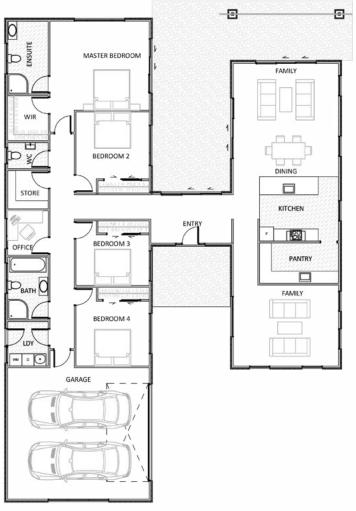




















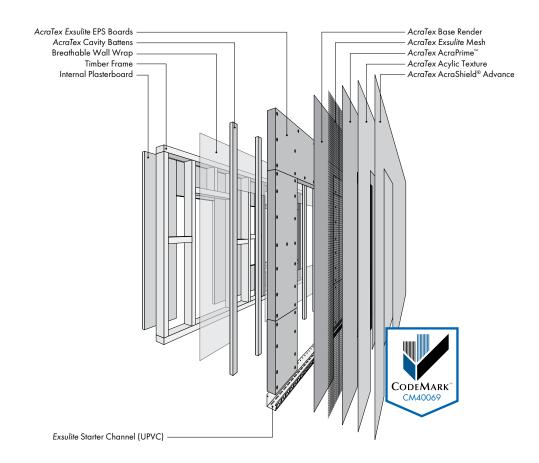




The Exsulite® EIFS Cladding System by Dulux® AcraTex® bridges the gap between Substrate & Finishing Systems offering a fully integrated cladding solution from a single supplier.

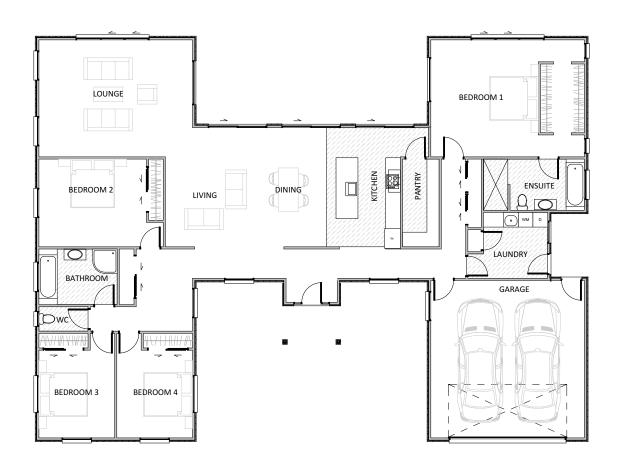
Quality assurance and peace of mind

- Full CodeMark Compliance as a Total Cladding System
- Cavity Design Moisture Management System
- Integrated AcraTex® Finishing System delivering the final weatherproofing building envelope
- Only installed by PPCS qualified contractors



THE SOLUTION TO LIGHTWEIGHT WALL CLADDING SYSTEMS

















Width16.5m
Length22.6m
Floor Area273m2















Width20.2m
Length 17.2m
Ground Floor233m
First Floor48m
Floor Area 281m





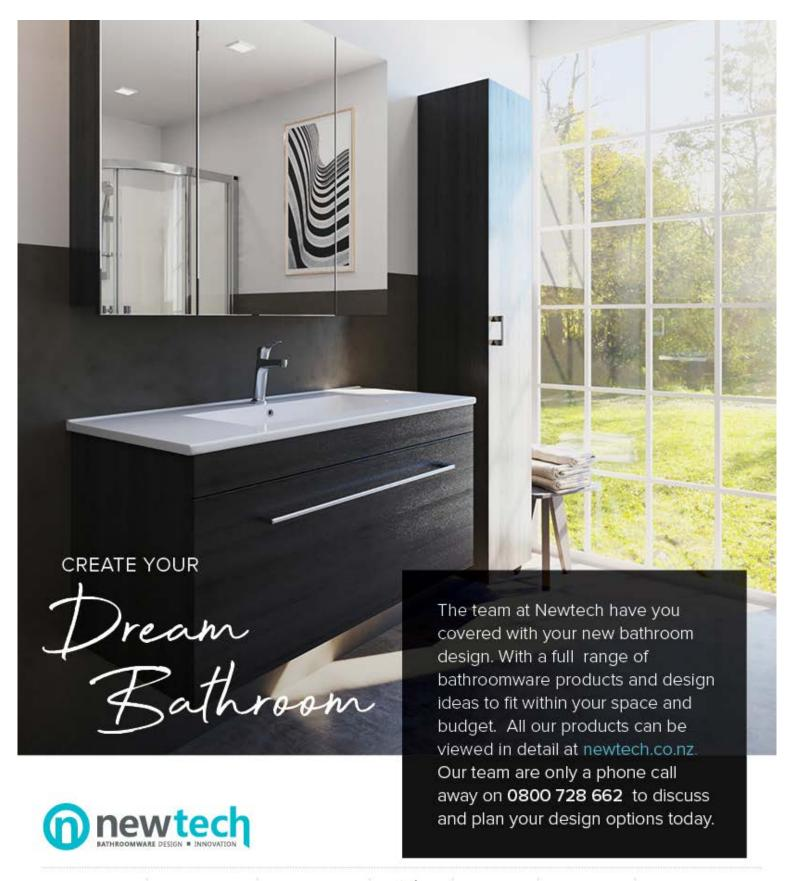


















Baths



Mirrors



Stations



Tollets



Heated Towel Rails

























Width 17.2m
Length 27.3m
Ground Floor278.1m²
First Floor 68.9m²
Floor Area347m²

REDCLIFF

















 Width
 23.7m

 Length
 14.7m

 Ground Floor
 232m²

 First Floor
 125m²

 Floor Area
 357m²




















Width	25.3m
Length	25.8m
Ground Floor	. 285m²
First Floor	146m²
Floor Area	431m²



Only Dulux® has the Colours of New Zealand®

Bring one of New Zealand's most loved colours home with Dulux® Okarito. Just one of over 1,000 Dulux® Colours of New Zealand.®

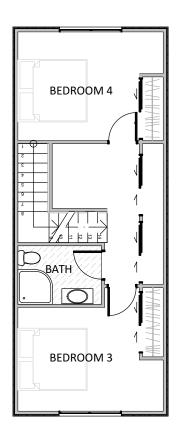
Discover the Colours of New Zealand® at dulux.co.nz

Dulux, Colours of New Zealand, Worth Doing Worth Dulux and the Sheepdog device are registered trade marks. Due to limitations of the printing process, images may not represent the true paint colour. Always confirm your colour choice with Dulux Colour Chips, Large Colour Swatches or Sample Pots.











Width	11.1m
Length	11.6m
Ground Floor	119.9m²
First Floor	48.8m²
Floor Area	169m²



new homes - renovations - sheds

13 Main Street, PO Box 234, Gore 9710, New Zealand 03 203 9098 / 0800 0800 67

